Open Government Data : India

Neeta Verma

Deputy Director General Head, Data Centre & Web Services National Informatics Centre DeitY, Government of India +91-11-24363692 neeta@nic.in

NATIONAL INFORMATICS CENTRE, DeITY, Gol, 2013 National Data Sharing & Accessibility Policy (NDSAP)

- Formulated through an extensive process of consultation.
 Gazette notified on 17th March 2012
- Provides an enabling provision and platform for providing proactive and open access to government data

NDSAP is applicable to

- All sharable non-sensitive data, available either in digital or analog forms but generated using public funds
- All Ministries / Departments /Subordinate offices / organizations / agencies of Government of India.

NDSAP mandates

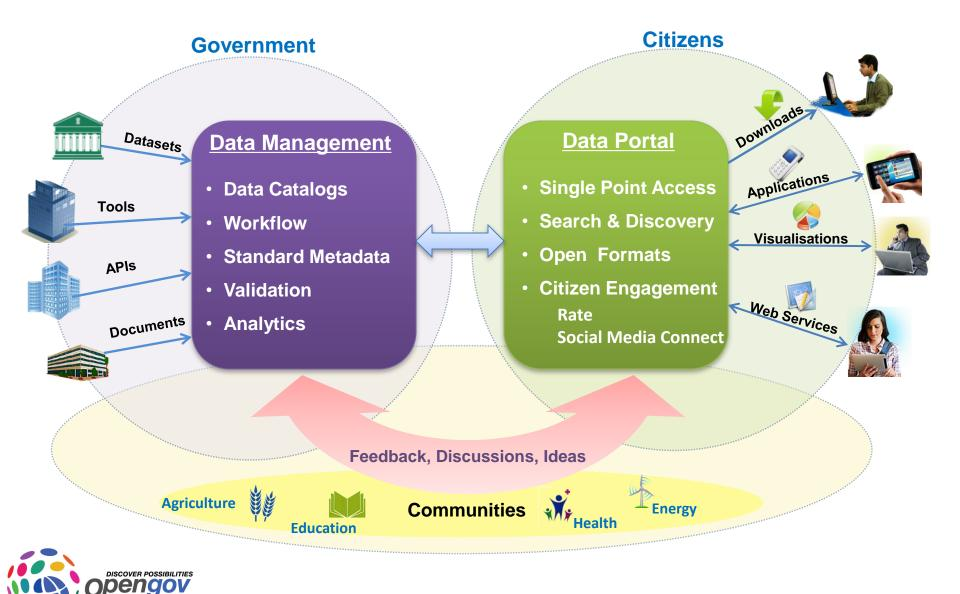
All Ministries/Departments should ensure that the maximum possible datasets are made available in the public domain for the implementation of NDSAP

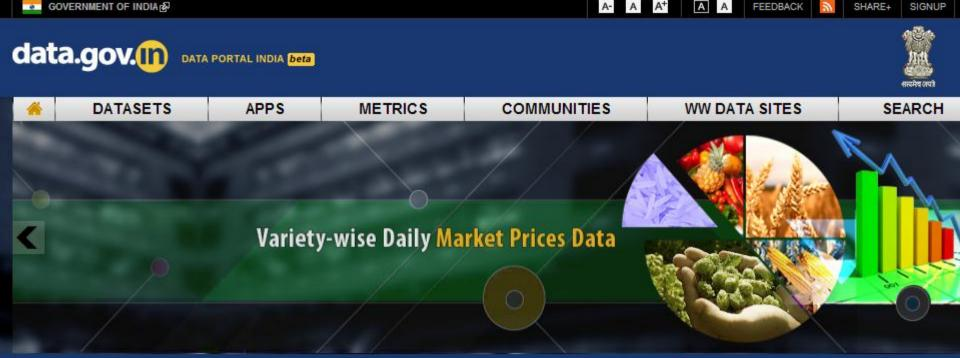
- Nominate Nodal Officer
- Setup NDSAP Cell
- Publish 5 High Value Datasets on Data Portal India
- Create Action Plan for regular release of datasets
- Monitor & Manage Open Data Programme of the Department

NDSAP : Implementation Guidelines

- NDSAP Data Controller : Role & Responsibilities
- NDSAP Cell within each department
- Data Formats
- Metadata Schema
- How to release datasets in Open Domain

Open Government Platform India (OGPL)





| DATASETS 115 Datasets 11 Departments participating | • APPS 3 Apps 0 Mobile Apps 2 Departments par | rticipating | ANNOUNCEMENTS Glimpses of the Workshop Conductor Data Controllers by NIC 65 Data Controllers Nominated |
|---|---|---|--|
| RECENT SUGGESTIONS Please see link on ICIVIK booklet on Mental Heal Research. Can these study data be accessed please? http://www.icmr.nic.in/publ/Mental%20Helth%20. | SUGGEST A DATASET OR ENDORSE from Received Suggestions Ideas | D USEFUL LINKS NDSAP Notification Contribute Datasets/Apps NDSAP Implementation Guidelines | Come explore, discuss, meet others in the field. Develop Apps, create visualization on datasets for the community. We welcome yo the Community to interact and share your prand views with others. |

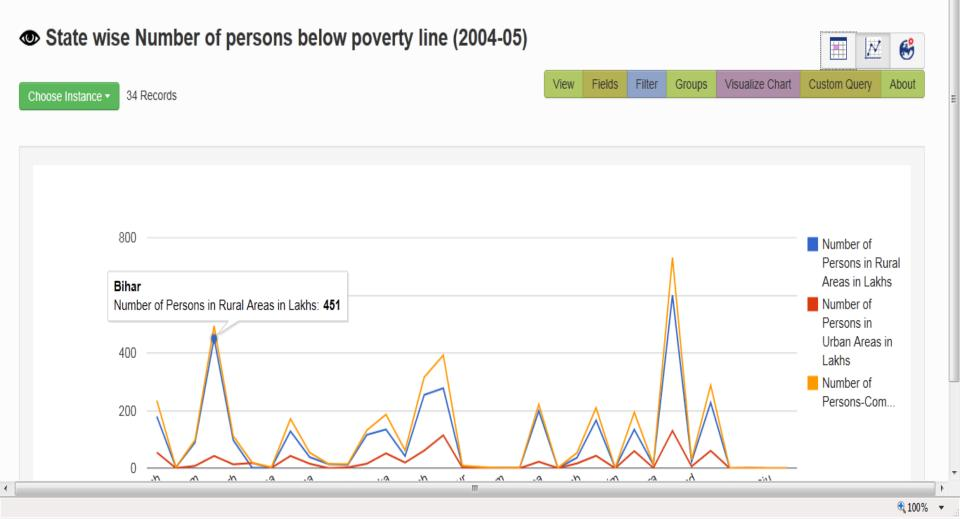


| | | | | | | सत्यमेव लयो | | |
|--|-----------------|--|---|----------------------|---------------------|------------------------|--|--|
| A DATASETS | APPS | METRICS | COMMUNITIES | WW DATA | SITES | SEARCH | | |
| Current Search | Home > Datas | Datasets | | | | | | |
| Search found 115 items | | | | | | | | |
| > (-)Dataset | Sear | ch for Datasets | | | | | | |
| Sort By | | arch terms | | | Q C | | | |
| > Title | Re | etain current filters | | | | | | |
| > Popularity | | | | | | | | |
| → Rating | Brow | vse Datasets | | Results Per Page: 10 | | | | |
| > Last Updated | Sr. No | b. Name/Title | | Popularity | Rating | Format | | |
| > Most Recent | 1 | | er Price Index (Rural/Urban) es of Consumer Price Index for | 2979 Views | (55 votes) |) EXCEL (VISUALIZE) | | |
| Filter By Resource Forn | nat | Central Statistical Of | Rural & Urban with base year 2010. Published by Central Statistical Office and released on 12th of every | | | (USIONIEIAE) | | |
| > XLS (20) | | month | | 466 Views | | | | |
| > ZIP (4) | 2 | | Indicators from Annual Health Survey 2010-11 The Ministry of Health and Family Welfare, in | | 😒 😒 😒 😒 😒 (9 votes) | CSV | | |
| > CSV (62) | | collaboration with the | e Registrar General of India (RGI), | | (0.1000) | | | |
| > HTML (29) | | | nual Health Survey (AHS) in the d Action Group States (Bihar, | | | | | |
| Filter By Ministry/Depar | | Jharkhand, Madhya F | Pradesh, Chhattishgarh, radesh, Orissa and Rajasthan) | | | | | |
| Ministry of Statistics Programme Implementation (35) | and 3 | 3 Number of Women Receiving Post Partum Check-U Within 48 Hours After | | 176 Views | (7 votes) | CSV | | |
| Ministry of Communications and Information Technolo (10) | | partum check-up with hours) during the rep the post partum chec | Total number of women who have received first post partum check-up within 48 hours of delivery (0-48 hours) during the reporting month. This would include the post partum check-up given at Sub-Centre, Community Health Centre, Primary Health Centre, District Hospital, Sub-divisional Hospital within | | | | | |
| + Planning Commissio | n (8) | | | | | | | |
| | d4 | District-Wise Availa | bility Of Health Centres In India | 364 Views | 000000 | CSV | | |
| Ministry of Developm North Eastern Region | | | wise and district-wise availability | | (7 votes) | VISUALIZE | | |

| * | DATASETS | APPS | METRICS | COMMUNITIES | WW DATA SITES | SEAR |
|-----------|--------------------------------------|-------------------------|--|--|-----------------------------------|-----------------|
| Но | me > State Level Consume | er Price Index (Rural/U | rban) | | | |
| St | ate Level Consu | imer Price In | dex (Rural/Urba | nn) | | |
| | | | | | | |
| INFO | Title: | State | Level Consumer Price Ind | lex (Rural/Urban) | | |
| BASIC IN | Description: | | the New Series of Const and released on 12th of e | | oan with base year 2010. Publishe | ed by Central S |
| 0 | Keywords: | Consu | mer Price Index, CPL CS | 60, general index, MOSPI, price | s | |
| MORE INFO | Download: | Datas | et Export Tool | | | |
| | Reference Informatio | on: Not Av | ailable | | | |
| CONTACT | | | | | | |
| 0 | | | | | | |
| | Ratings Emb | oed Discuss | Write to Data (| Controller | | |
| | Quality ☆☆☆☆☆☆ Total votes: 48 | 😭 😭 😒 | sibility 合合合 votes:55 | Usability ☆☆☆☆☆ Total votes: 49 | | |
| | Comments: - | | | | | |
| | | 300 chara | acters left. | | | |

■ State-wise Percentage and Number of Persons below Poverty Line for the year 2004 -05 ①

The table presents State wise percentage and number of persons below poverty line in rural areas, urban areas and combined for the year 2004-05 based on the Tendulkar Committee Methodology .



■ State Level Consumer Price Index (Rural/Urban) ①

State level chart

35 Records Choose Instance -

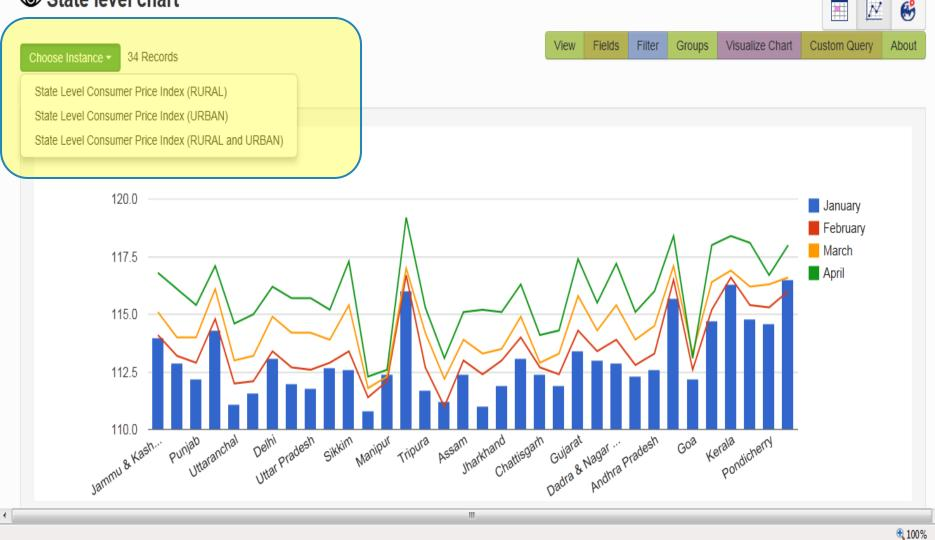
6 Fields Filter Groups Map View Custom Query About

N

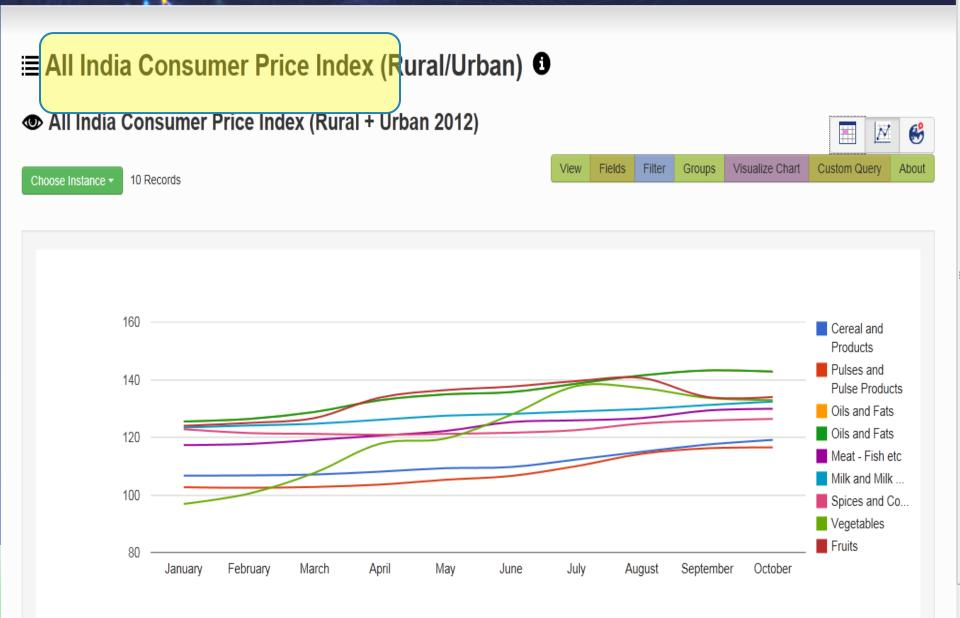


■ State Level Consumer Price Index (Rural/Urban) ①

State level chart



€.

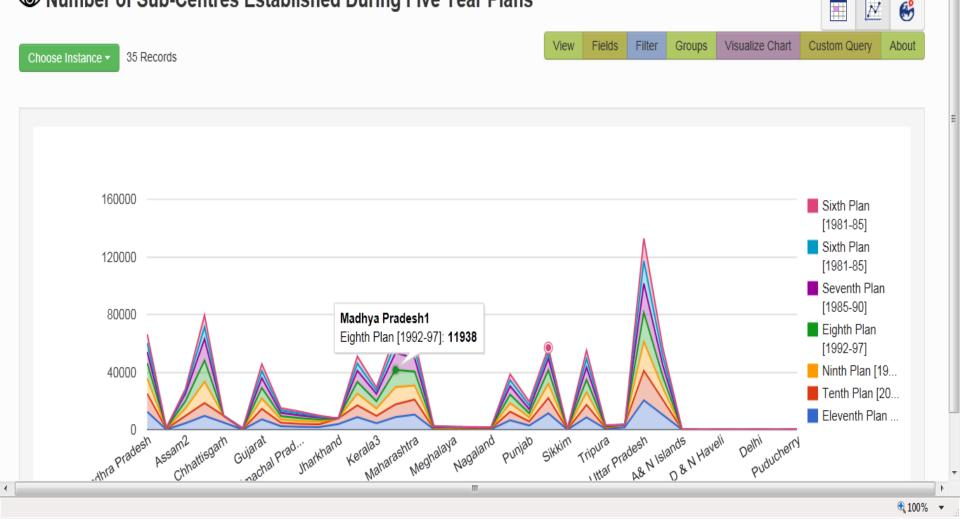


111

🔍 100% 🛛 👻

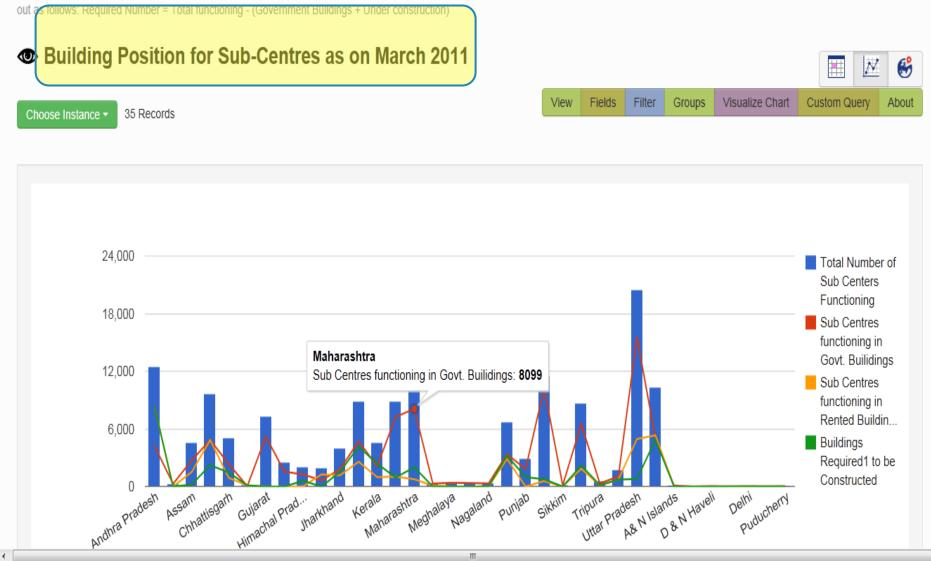
■ Number of Sub-Centres, Primary Health Centres and Community Health Centres Established During Five Year Plans

Number of Sub-Centres Established During Five Year Plans



■ Building Position for Sub-Centres, Primary Health Centres and Community Health Centres as on March 2011 ^①

The table gives the distribution of total number of Sub Centres (SCs) / Primary Health Centres (PHCs) / Community Health Centres (CHCs) functioning according to the status of their building as per three categories i.e. a Government Building, a rented building and a rent free / panchayat / voluntary society building. It also gives the number of buildings under construction. The requirement of buildings is worked



■ Maternal Mortality Ratio India 2007-09 0

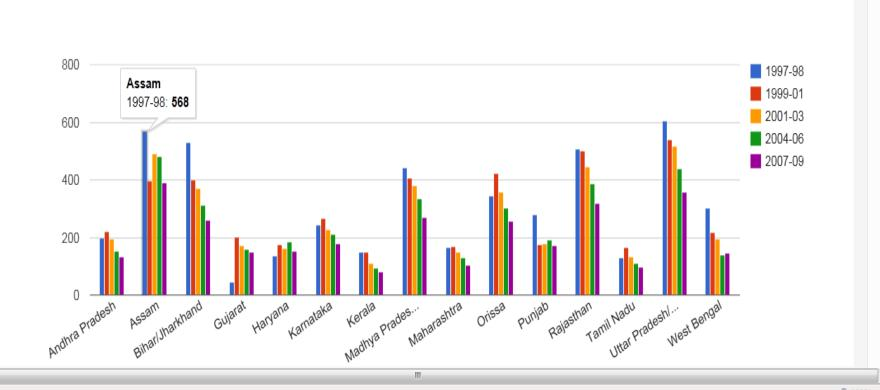
Maternal Mortality Ratio (MMR) is defined as the number of maternal deaths per 100,000 live births due to causes related to pregnancy or within 42 days of termination of pregnancy, regardless of the site or duration of pregnancy. Goal-5 of the Millennium Development Goals (MDGs) relates to improving maternal health. Under this goal, a target of a 3/4th reduction of Maternal Mortality Ratio (MMR) between 1990 and 2015 has been specified. As per the latest Sample Registration Report of the Registrar General of India, MMR of India has shown a decline from 254 per 100,000 live births in the period 2004-06 to 212 per 100,000 live births in the period 2007-09. Under National Rural Health Mission (NRHM) and within its umbrella, the Reproductive and Child Health Programme Phase II, the Government of India has taken

a number of steps to accelerate the pace of reduction in maternal mortality.

€...

Maternal Mortality Ratio India (1997 to 2009)

| Choose Instance - | 15 Records | V | /iew Fie | elds Filter | Groups | Visualize Chart | Custom Query | About |
|-------------------|-------------|---|----------|-------------|--------|-----------------|--------------|-------|
| Choose instance | 10 11000100 | | | | | | | |



 \mathbb{N}

#

6

DATA PORTAL INDIA : data.gov.in

Facilitates Citizen Engagement

Communities

This devel

of the wo

discover a

governmen

Rate Data Sets

Comment on quality of Datasets

Embed Datasets in will help you to have an insight into datasets available will help you to analyze the energy issues related to your business plans, commi technologies or apps to drive easy sharing and usage of Website, Blogs, Socia

challenge what you eed and also share your experiences about how the d you. The

Provision to Suggest Datasets latest deve web-based

Educatio value government data or datasets gathered from various to provide authentic information

on the provide meeting **I**a Pa lenges by interlinking resources help in efficient data sharing and innovation amongst students. You can ask questions and post queries which intern will help us know you better. Please visit the more often for

Communities of Specific Interest

Vigilance & Monitoring Committees (V&MCs) constituted by the Ministry of Rural Development at State and district levels are expected to function as an important instrument for effective monitoring implementation of rural development programmes

This is a website that will serve as a central guide for health and health care related data sets, applications, tools which will help a person to know better not only about their own health but also the national health scenario and enable them to solve their problems in a better way. Datasets are available online to make it accessible for public and in order to help the developers in developing innovative health related applications and



This Agriculture community is meant for the best farmers of the world to come together, participate, research, discover and compete to develop new and innovative technologies or apps to drive easy sharing and usage of government data. You can post your applications. challenge other formers, ask questions and request for what you need and also share your experiences about how the data or community turned out to be helpful for

| * | DATASETS | APPS | METRICS | COMMUNITIES | WW DA | TA SITES | SEARCH | |
|-----------------------------|---|--|--|---|----------------------|-----------------------------------|-------------|----|
| Home > \ | Valuable Suggestions | s/Ideas | | | | | | |
| Valual | ble Suggestic | ons/Ideas | | | | | | |
| | | | | | | | | |
| Category Apps Dataset | All Agriculture Art & Culture Commerce | | Apply Reset | | | | | |
| Sr.No. | | | Suggestion | | Category | Sector | Endorseme | nt |
| 1 | | | | e providers/facilities in public and listing at a block level with | Dataset | Health & Family welf | are 👌 | 87 |
| 2 | Do u have any plan NDSAP? | ns to add meteorolog | gical data (temperature , | humidity) of India under | Dataset | Others | b | 86 |
| 3 | | e data on the Tablet ' now can a student ge | | which was given by Government | Dataset | Information and Communications | > | 84 |
| 4 | | provide No. of MP/ML MP/MLA who have no | | got UID Number or Enrolled for | Dataset | Governance & Administration | 6 | 83 |
| 5 | | | | me of vehicle manufacturers with No of vehciles registered in | Dataset | Transport | b | 82 |
| 6 | Can you provide us | s database which is | related with hotels or res | staurants in India or Tamilnadu | Dataset | Others | b | 80 |
| 7 | kindly provide Hind | di website of this por | tal. Also provide Census | 2011 data in Hindi. | Data Portal India | Others | b | 76 |
| 8 | | | a(Foreign Trade) will usef ite providing above Foreig | ful for new Entrepreneurs and gn Trade Data? | Dataset | Commerce | 6 | 73 |
| 9 | list of infant deaths | s at mandal level to v | work on preventable death | hs . | Dataset | Health & Family welf | are 🌔 | 72 |

Open Government Data : Sustained Release of High Value, High Quality Data Sets

Technology & Tools

Motivation for Government

Capacity Building

Institutionalisation

NATIONAL INFORMATICS CENTRE, DeITY, Gol, 2013

